# MEDIA GUIDE

# EGANERES



### **WELCOME LETTER**

Welcome to Franca, Brazil!

We are thrilled to have you join us at the Basketball Champions League Americas Final 4. In this fourth season we have had the privilege to host 12 teams from seven countries across the Americas region and watch the most elite players battle it out for a chance at the BCL Americas title.

There are only four teams left: Quimsa (ARG), Minas (BRA), Flamengo (BRA), and our gracious host Sesi Franca (BRA). These four clubs have earned their place in the Final 4 after defeating tough opponents in the Group and Quarterfinal stages. They will now face each other in direct elimination games at the historic Ginásio Poliesportivo Pedro Morilla Fuentes, better known as Pedrocão. The winners will then advance to the BCL Americas Final, which will be played April 15th.

It has been an honor to witness the excitement Season 4 has brought us so far, and to root for all our stellar players. We cannot wait to see who will crown themselves champions!

Sincerely,



Carlos Alves
Executive Director
FIBA Americas



Horacio Muratore
President
BCL Americas Board



Flamengo, Quimsa, Minas, and host Sesi Franca, all earned their place in the Final 4 after defeating tough opponents in the Quarter-Final stage. They will now face each other in direct elimination games at the Ginásio Poliesportivo Pedro Morilla Fuentes, better known as Pedrocão.

In the Semifinals, Minas will play against Flamengo and Sesi Franca will play Quimsa. The winners will advance to the BCL Americas Final, which is scheduled for April 15th. The Basketball Champions League Americas champion will play the FIBA Intercontinental Cup, which will have its 33rd edition in Singapore from September 21 to 24 of this year.

Fans will be able to enjoy the Final 4 matches of the BCL Americas, through ESPN in Brazil, Básquetpass in Argentina and both the FIBA and BCL Americas' YouTube channels.

### CITY: FRANCA, BRAZIL





Franca is located in the northeastern highlands of the state of São Paulo, in southern Brazil. Known as the Vila Franca del Rei and Vila Franca do Imperador, it was founded in 1824 and was made a municipality in 1856.

It covers a total area of 605,679 km<sup>2</sup> of which 86,92 km<sup>2</sup> comprises the urban area. As of the 2021 Census, the city's population was 358,539.

The city is known as Brazil's "Capital of Footwear", and "Capital of Basketball".

Franca is the largest footwear producer in Brazil and Latin America, housing thousands of medium and large industries, including the production of footwear components.

## VENUE: PEDROCÃO





The 2023 BCL Americas Final 4 will be hosted at the historic Ginásio Poliesportivo Pedro Morilla Fuentes, better known as Pedrocão, in Franca, Brazil. The venue has seen multiple international competitions along its history since it opened in 1975.

The name is a tribute to coach Pedro Morilla Fuentes, also known as Pedroca (São Paulo, 1929-1993), who was a great promoter of basketball in Franca.

With capacity for 6.000 people, it is the house of Sesi Franca Basquete. Over the last 2 years, Sesi Franca have dominated the Brazilian national league. Sesi Franca is led by Helinho Rubens Garcia Filho (son of revered coach Helio Rubens), and are the defending NBB champions and currently in the middle of an undefeated streak of 44 games, including domestic games, Campeonato Paulista and BCL Americas.





17:30 LOCAL TIME



MINAS

VS

FLAMENGO





20:30



SESI FRANCA

VS

**QUIMSA** 







VS

SEASON















### TROPHY

The winner of the Basketball Champions League Americas will be recognized as the best team in the only continental league in the region. The champion will have the opportunity to hoist the shiny BCLA trophy and will secure their place in the FIBA Intercontinental Cup.

The gold trophy measures 60 centimeters in height. It has 12 laser-cut points made to represent each of the participating teams. At first glance the 12 interlaced bands make the trophy look like a gold basketball hoop net. At the base, it is completed on one side with the FIBA logo and on the other side with the BCL Americas logo and the inscription "Champion 2022-2023".

The trophy was created by Rilux, company founded in 2000 in Belo Horizonte (Brazil), developer of design projects in award segments. Rilux has state-of-the-art equipment to transform metal into varied objects and has customers in Brazil, Argentina, Chile, the United Arab Emirates, Japan, Spain and the United States.



# PLAYERS RANKINGS

#### POINTS (BY AVERAGE)

RK	No	Name	Team	GP	Total	Avg.
1	28	ROMERO Ismael	QRO	8	170	21.3
2	15	ROBINSON Brandon	QSA	8	165	20.6
3	23	SANTOS Luis	BIG	6	122	20.3
4	0	DE JESUS Jezreel	EST	8	154	19.3
5	21	RICE Rayvonte	HNB	2	38	19.0
6	50	LUFILE Elijah	HNB	1	19	19.0
7	0	FRAZIER Branden	QRO	8	146	18.3
7	22	JOHNSON Shaquille	MIN	8	146	18.3
9	9	DIAS Lucas	FCA	8	143	17.9
10	1	ROBINSON Thomas	EST	8	141	17.6

#### POINTS (BY TOTAL)

RK	No Name	Team	GP	Avg.	Total
1	28 ROMERO Ismael	QRO	8	21.3	170
2	15 ROBINSON Brandon	QSA	8	20.6	165
3	0 DE JESUS Jezreel	EST	8	19.3	154
4	0 FRAZIER Branden	QRO	8	18.3	146
4	22 JOHNSON Shaquille	MIN	8	18.3	146
6	9 DIAS Lucas	FCA	8	17.9	143
7	1 ROBINSON Thomas	EST	8	17.6	141
8	21 FERREIRA Wesley	MIN	8	16.4	131
9	28 MARIANO Lucas	FCA	8	15.5	124
10	23 SANTOS Luis	BIG	6	20.3	122

#### REBOUNDS

RK	No	Name	Team	GP	Total	Off/Def.	Avg.
1	23 SAN	ITOS Luis	BIG	6	65	23/42	10.8
2	1 ROE	BINSON Thomas	EST	8	83	30/53	10.4
3	16 LUF	ILE Elijah	HNB	1	10	6/4	10.0
4	28 ROM	MERO Ismael	QRO	8	72	19/53	9.0
5	31 BOV	VMAN JR Miles	UDC	2	18	9/9	9.0
6	60 EVA	NS JR Jerry	UDC	7	61	13/48	8.7
7	16 TAY	LOR JR Steve	HNB	2	17	9/8	8.5
8	14 DE I	PAULA Georginho	FCA	8	67	8/59	8.4
9	9 DIA	S Lucas	FCA	8	65	15/50	8.1
10	33 JEF	FERSON Davon	EST	8	64	21/43	8.0



# PLAYERS RANKINGS

#### **ASSISTS**

RK	No	Name	Team	GP	Total	Avg.
1	4	VIDAL Santiago	BIG	4	27	6.8
2	4	BORGES Alexey	MIN	8	53	6.6
3	22	JOHNSON Shaquille	MIN	8	49	6.1
4	1	BOCAZ Eugenio	UDC	8	42	5.3
5	14	DE PAULA Georginho	FCA	8	41	5.1
6	44	CUELLO Martin	FLA	7	35	5.0
7	13	BARRAL Pedro	OBR	6	30	5.0
8	14	SOLANO Gelvis	HNB	2	10	5.0
8	42	SOLANO Gelvis	HNB	2	10	5.0
10	3	ZANOTTA Juan	PEN	8	39	4.9

#### STEALS

RK	No	Name	Team	GP	Total	Avg.
1	1	VILDOZA Leandro	ICC	6	16	2.7
2	1	BOCAZ Eugenio	UDC	8	17	2.1
3	25	MARTINEZ Lucas	FLA	6	11	1.8
4	4	VIDAL Santiago	BIG	4	7	1.8
5	45	OSSE Kemy	HNB	2	3	1.5
6	4	BORGES Alexey	MIN	8	11	1.4
6	0	DE JESUS Jezreel	EST	8	11	1.4
6	28	ROMERO Ismael	QRO	8	11	1.4
9	31	AVILA Joseph	QRO	8	10	1.3
10	15	ROBINSON Brandon	QSA	8	10	1.3

#### MINUTES PLAYED

RK	No Name	Team	GP	Total	Avg.
1	60 EVANS JR Jerry	UDC	7	3:53:26	: 33.3
2	0 DE JESUS Jezreel	EST	8	4:21:24	32.7
3	23 SANTOS Luis	BIG	6	3:14:09	32.4
4	45 WILLIAMS Jordan	HNB	2	1:03:23	31.7
5	8 SIMS Donald	BIG	5	2:35:28	31.1
6	9 DIAS Lucas	FCA	8	4:02:12	: 30.3
7	22 JOHNSON Shaquille	MIN	8	3:59:23	: 29.9
8	14 DE PAULA Georginho	FCA	8	3:58:20	: 29.8
9	1 ROBINSON Thomas	EST	8	3:56:24	: 29.6
10	24 TERRY Reyshawn	UDC	6	2:56:10	: 29.4







<b>Top Performers</b> Efficiency Per game	Points Per game			Reboul Per game	nds		Assists Per game		
M. Cuello	18.1	M. Cuello	12.7	de d	G. Galvanini	6.5	Q Q Q Q Q Q Q Q Q Q Q Q Q Q Q Q Q Q Q	M. Cuello	5.0
J. Vildoza	14.3	J. Vildoza	11.9	12 ( mBR8 )	R. Mineiro	5.3	1 1 mBRB	N. Aguirre	4.6
25 75 75 75 75 75 75 75	13.7	R. Hettsheimeir	11.9	16 18 18	C. Olivinha	5.3	11 MBRB	J. Vildoza	3.4

#### **AVERAGE STATISTICS**

Players	Games	Min	PTS	FG	2PTS	ЗРТЅ	FT	OREB	DREB	REB	AST	PF	то	STL	BLK	+/-	Ef
R. Mineiro	8	24.4	9.4	<b>3.2/6.6</b> 49.1%	<b>2.2/3.2</b> 69.2%	1.0/3.4 29.6%	1.9/2.5 75%	1.5	3.8	5.3	2.3	1.8	2.3	0.6	0.3	12.8	11.5
J. Vildoza	8	23.3	11.9	<b>4.0/8.0</b> 50%	1.6/2.5 65%	<b>2.4/5.5</b> 43.2%	1.5/2.4 63.2%	0.5	3.8	4.3	3.4	1.1	1.3	0.8	0.1	12.3	14.3
N. Aguirre	8	22.4	5.6	<b>2.1/5.6</b> 37.8%	<b>1.2/2.2</b> 55.6%	<b>0.9/3.4</b> 25.9%	<b>0.5/0.8</b> 66.7%	0.8	2.5	3.3	4.6	1.5	0.8	0.9	0.1	11.1	10.0
G. Deodato	8	21.2	9.9	<b>3.5/6.8</b> 51.9%	1.2/1.9 66.7%	<b>2.2/4.9</b> 46.2%	<b>0.6/0.8</b> 83.3%	0.8	1.4	2.1	2.4	1.5	1.5	0.9	0.3	9.1	10.6
G. Galvanini	8	21.1	11.1	<b>4.5/8.6</b> 52.2%	<b>4.1/6.5</b> 63.5%	0.4/2.1 17.6%	1.8/3.9 45.2%	2.3	4.3	6.5	1.3	3.6	1.6	1.3	0.3	13.6	12.5
C. Olivinha	8	15.8	6.5	<b>2.2/4.6</b> 48.6%	1.8/2.5 70%	<b>0.5/2.1</b> 23.5%	1.5/2.1 70.6%	1.5	3.8	5.3	0.9	2.8	0.9	0.1	0.0	5.3	8.9
M. Cuello	7	28.2	12.7	<b>4.6/8.3</b> 55.2%	2.0/3.3 60.9%	<b>2.6/5.0</b> 51.4%	1.0/1.1 87.5%	0.4	4.0	4.4	5.0	1.3	1.0	0.7	0.1	14.9	18.1
R. Hettsheimeir	7	21.8	11.9	<b>4.0/8.7</b> 45.9%	1.9/3.0 61.9%	<b>2.1/5.7</b> 37.5%	1.7/2.0 85.7%	1.4	3.6	5.0	0.6	1.6	0.4	0.3	0.3	13.4	12.6
L. Martinez	6	16.8	9.8	3.5/5.5 63.6%	<b>0.7/1.0</b> 66.7%	<b>2.8/4.5</b> 63%	0.0/0.3	0.8	3.0	3.8	1.7	0.8	1.3	1.8	0.2	14.5	13.7
R. Fischer	5	19.9	10.2	3.0/7.2 41.7%	1.6/3.0 53.3%	1.4/4.2 33.3%	<b>2.8/4.0</b> 70%	0.4	1.0	1.4	3.0	1.8	2.0	0.8	0.0	14.2	8.0
M. Leoni	3	3.8	0.0	0.0/1.7 0%	0.0/1.3 0%	0.0/0.3	0.0/0.0	0.0	0.7	0.7	1.0	0.7	0.0	0.3	0.0	4.3	0.3
E. Fernandes	2	3.1	1.5	<b>0.5/1.0</b> 50%	0.0/0.0	<b>0.5/1.0</b> 50%	0.0/0.0	0.0	0.0	0.0	0.0	1.5	0.5	0.0	0.0	-1.0	0.5
R. Rachel De Souza Silva	1	2.1	0.0	0.0/1.0	0.0/0.0	0.0/1.0 0%	0.0/0.0	0.0	0.0	0.0	0.0	0.0	0.0	0.0	0.0	4.0	-1.0
M. Gueiros	1	1.5	0.0	0.0/1.0	0.0/0.0	0.0/1.0 0%	0.0/0.0	0.0	0.0	0.0	0.0	1.0	0.0	0.0	0.0	2.0	-1.0
V. Faverani	1	1.1	0.0	0.0/0.0	0.0/0.0	0.0/0.0	0.0/0.0	0.0	0.0	0.0	0.0	0.0	0.0	0.0	0.0	-6.0	0.0
Team/Coaches								1.1	1.5	2.6	0.0	0.4	1.3	0.0	0.0	0.0	0.0
TOTALS		199.9	90.0	<b>31.8/64.9</b> 48.9%	<b>17.1/27.5</b> 62.3%	14.6/37.4 39.1%	11.9/17.9 66.4%	10.9	30.6	41.5	23.1	17.6	13.1	7.4	1.5	22.0	109.9







### 5 RICARDO FISCHER





## 7 NICOLÁS AGUIRRE

POINT GUARD

Birth: 31 Mar 1988 (35) Height: 189cm / 6'2"

Nationality: ARG

BCLA 2022/23

Points: 5.6

Rebounds: 3.3

Assists: 4.6

band



### 9 GABRIEL GALVANINI

#### FORWARD

Birth: 11 Sep 1998 (24) Height: 202cm / 6'8"

Nationality: BRA

BCLA 2022/23

TODOS

Points: 11.1

Rebounds: 6.5

Assists: 1.3











### 25 LUCAS MARTINEZ

W.

Cartão de

**SMALL FORWARD** 

Birth: 24 Aug 1990 (32)

Height: 198cm / 6'6"

**Nationality: MEX** 

BCLA 2022/23

Points: 9.8

Rebounds: 3.8

Assists: 1.7





# 44 MARTÍN CUELLO

#### FORWARD

Birth: 12 Mar 1993 (30)

Height: 193cm / 6'4"

Nationality: ARG



BCLA 2022/23

Points: 12.7

Rebounds: 4.4

Assists: 5.0









<b>Top Performers</b> Efficiency Per game	Points Per game	<b>Rebounds</b> Per game	<b>Assists</b> Per game
	21.4	18.3	5.4
S. Johnson	S. Johnson	minas 123 R. Lenz	A. Borges
	17.1	16.4	5.4
W. Ferreira	winas W. Ferreira	A. Paranhos	s. Johnson
	14.9	10.8	5.3
minas A. Borges	A. Borges	F. Vezaro	L. Faggiano

#### **AVERAGE STATISTICS**

Players	Games	Min	PTS	FG	2PTS	зртѕ	FT	OREB	DREB	REB	AST	PF	то	STL	BLK	+/-	Ef
5. Johnson	8	29.9	18.3	<b>6.2/11.0</b> 56.8%	4.0/6.2 64%	<b>2.2/4.8</b> 47.4%	<b>3.5/4.2</b> 82.4%	0.4	3.6	4.0	6.1	2.3	2.1	0.6	0.0	10.6	21.4
A. Borges	8	28.7	10.8	<b>4.0/9.6</b> 41.6%	<b>2.5/5.4</b> 46.5%	1.5/4.2 35.3%	<b>1.2/1.9</b> 66.7%	0.6	4.0	4.6	6.6	2.3	2.4	1.4	0.1	8.5	14.9
R. Lenz	8	28.3	9.6	<b>4.0/8.1</b> 49.2%	<b>2.4/2.9</b> 82.6%	1.6/5.2 31%	0.0/0.0	1.3	4.1	5.4	1.5	2.3	1.1	0.4	0.9	7.1	12.
. Vezaro	8	24.7	9.3	<b>3.2/5.9</b> 55.3%	1.0/1.5 66.7%	<b>2.2/4.4</b> 51.4%	<b>0.5/0.8</b> 66.7%	1.5	3.8	5.3	1.5	1.8	0.6	0.8	0.0	7.4	13.
V. Ferreira	8	21.2	16.4	<b>5.0/9.0</b> 55.6%	<b>3.2/4.4</b> 74.3%	1.8/4.6 37.8%	<b>4.6/6.0</b> 77.1%	1.3	3.6	4.9	1.1	3.4	1.1	0.8	0.5	7.0	17.
. Hamilton	8	21.2	10.5	<b>4.2/9.9</b> 43%	<b>2.5/6.1</b> 40.8%	1.8/3.8 46.7%	0.2/0.2 100%	0.8	2.0	2.8	2.1	1.0	1.4	0.9	0.0	3.6	9.3
. Paranhos	8	20.9	7.1	<b>2.9/5.4</b> 53.5%	<b>2.9/5.2</b> 54.8%	0.0/0.1 0%	1.4/1.8 78.6%	1.4	4.0	5.4	0.6	3.1	1.5	0.1	0.1	4.1	9.0
. Patricio	7	7.4	1.4	<b>0.6/1.3</b> 44.4%	<b>0.4/1.0</b> 42.9%	<b>0.1/0.3</b> 50%	<b>0.1/0.3</b> 50%	0.1	1.4	1.6	0.6	1.6	0.1	0.6	0.0	2.7	3.1
. Ewing	6	12.5	5.0	<b>2.2/3.5</b> 61.9%	<b>2.0/2.5</b>	<b>0.2/1.0</b> 16.7%	<b>0.5/1.0</b> 50%	0.3	2.7	3.0	0.0	2.7	1.3	0.0	0.5	5.3	5.3
. Faggiano	4	15.9	6.3	<b>2.2/5.8</b> 39.1%	1.0/2.2 44.4%	1.2/3.5 35.7%	0.5/0.5 100%	0.3	2.3	2.5	4.3	1.3	1.0	0.3	0.0	0.0	8.8
. Prado	2	2.4	1.0	0.0/1.0 0%	0.0/1.0 0%	0.0/0.0	1.0/1.5 66.7%	0.0	0.0	0.0	0.0	1.0	0.0	0.0	0.0	1.5	-0.
. Elias	1	3.5	2.0	1.0/2.0 50%	1.0/2.0 50%	0.0/0.0	0.0/0.0	0.0	0.0	0.0	0.0	0.0	0.0	0.0	0.0	3.0	1.0
Da Silva	1	1.2	0.0	0.0/0.0	0.0/0.0	0.0/0.0	0.0/0.0	0.0	0.0	0.0	0.0	0.0	0.0	0.0	0.0	1.0	0.0
eam/Coach	ies							1.5	1.4	2.9	0.0	0.5	0.9	0.0	0.0	0.0	0.0
TOTALS		200.0	90.5	<b>33.0/66.0</b> 50%	21.0/36.1 58.1%	<b>12.0/29.9</b> 40.2%	12.5/16.5 75.8%	9.1	30.9	40.0	22.3	20.8	12.8	5.5	2.0	11.1	108.









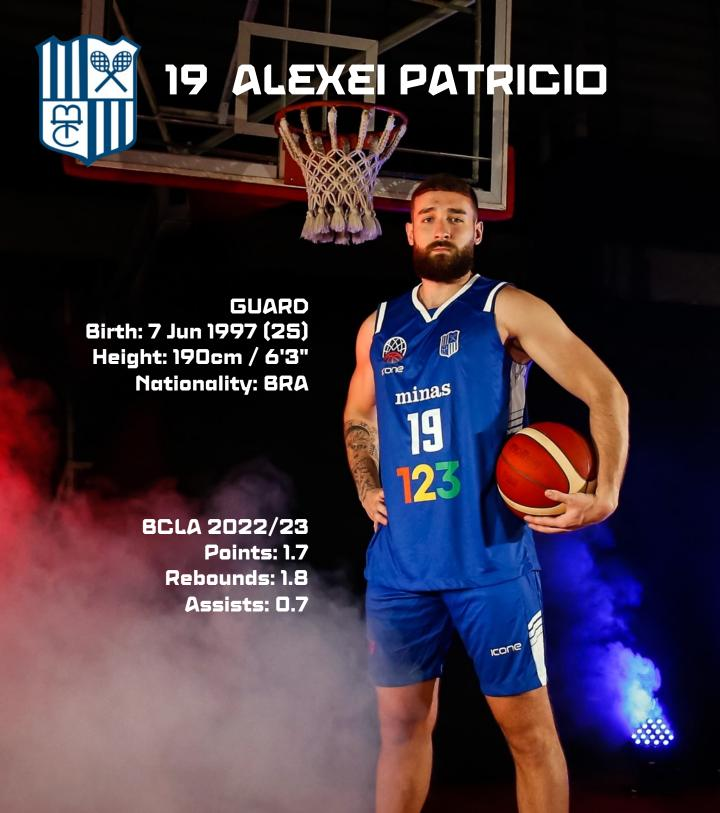
### 4 ALEXEY BORGES













# 21 WESLEY FERREIRA









# 27 YURI ELIAS

#### FORWARD

Birth: 27 Sep 2003 (19) Height: 201cm / 6'7"

Nationality: BRA



Rebounds: 0 Minutes: 3.5



## 44 RENAN LENZ



**POWER FORWARD** Birth: 10 Sep 1990 (32) Height: 207cm / 6'9"

**Nationality: BRA** 

BCLA 2022/23

Points: 9.9

Rebounds: 5.3

Assists: 1.6





minas

12:



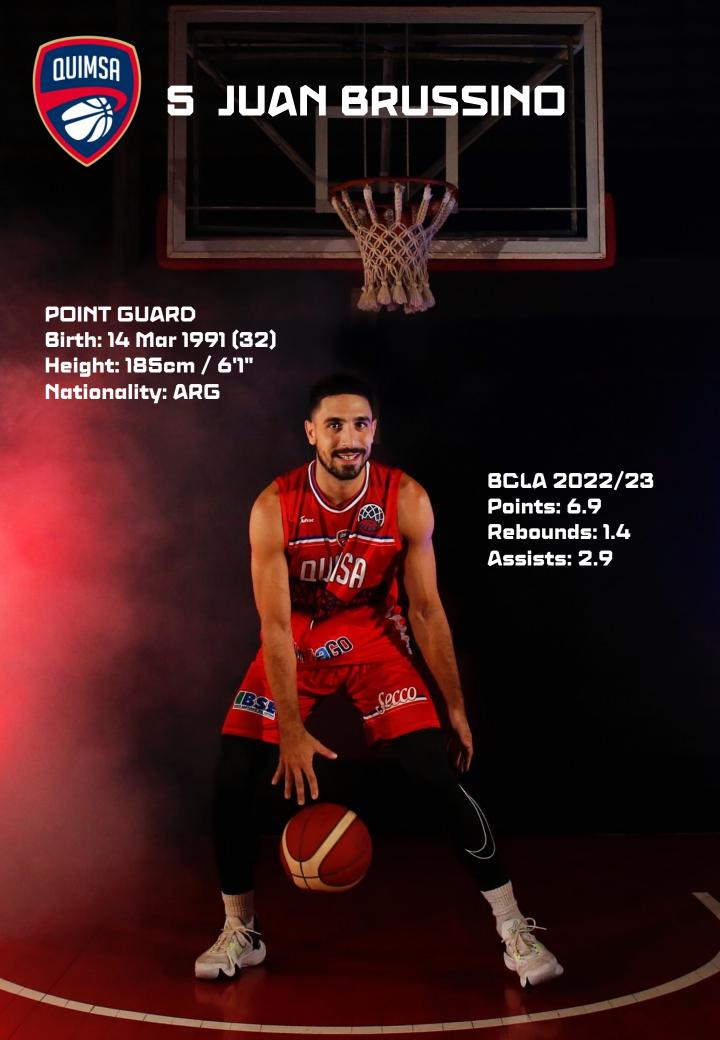


<b>Top Performers</b> Efficiency Per game		<b>pints</b> r game		<b>Rebounds</b> Per game		<b>Assists</b> Per game	
B. Robinson	20.0	B. Robinson	20.6	E. Anderson	6.6	F. Baralle	3.3
E. Anderson	17.0	F. Baralle	13.3	F. Ramírez	6.0	J. Brussino	2.9
F. Baralle	14.4	E. Anderson	11.0	B. Robinson	4.1	F. Ramírez	2.6

#### **AVERAGE STATISTICS**

Players	Games	Min	PTS	FG	2PTS	зртѕ	FT	OREB	DREB	REB	AST	PF	то	STL	BLK	+/-	Ef
B. Robinson	8	27.0	20.6	<b>6.9/12.9</b> 53.4%	<b>4.4/6.6</b> 66%	<b>2.5/6.2</b> 40%	<b>4.4/5.5</b> 79.5%	0.8	3.4	4.1	2.0	1.6	1.3	1.3	0.4	4.5	20.0
F. Ramírez	8	25.1	9.0	<b>3.4/7.1</b> 47.4%	<b>2.5/3.9</b> 64.5%	<b>0.9/3.2</b> 26.9%	1.4/1.6 84.6%	1.6	4.4	6.0	2.6	2.0	2.1	0.6	0.1	4.1	12.3
E. Anderson	8	25.0	11.0	<b>4.8/8.2</b> 57.6%	<b>4.8/8.2</b> 57.6%	0.0/0.0	1.5/2.5 60%	1.4	5.3	6.6	1.6	2.8	0.9	1.1	2.0	8.1	17.0
M. Cosolito	8	23.9	7.1	<b>2.6/5.8</b> 45.7%	<b>0.8/1.5</b> 50%	1.9/4.2 44.1%	0.0/0.0	0.6	2.6	3.3	2.4	2.3	0.9	0.9	0.0	5.0	9.6
F. Baralle	8	21.8	13.3	<b>4.2/8.1</b> 52.3%	<b>1.9/2.9</b> 65.2%	<b>2.4/5.2</b> 45.2%	<b>2.4/3.2</b> 73.1%	0.1	2.5	2.6	3.3	1.6	1.1	1.0	0.1	7.4	14.4
l. Brussino	8	18.9	6.9	<b>2.6/6.0</b> 43.8%	1.4/3.0 45.8%	1.2/3.0 41.7%	<b>0.4/0.5</b> 75%	0.4	1.0	1.4	2.9	2.1	1.3	0.9	0.0	2.8	7.3
S. Acevedo	8	16.5	6.3	2.0/4.5 44.4%	1.1/2.2 50%	<b>0.9/2.2</b> 38.9%	1.4/1.6 84.6%	0.4	2.0	2.4	1.0	1.0	0.4	0.3	0.0	6.6	6.8
A. Perez	8	14.1	5.9	<b>2.0/5.6</b> 35.6%	1.2/3.1 40%	<b>0.8/2.5</b> 30%	1.1/1.6 69.2%	0.4	1.8	2.1	2.1	0.9	0.4	0.6	0.0	6.9	6.3
R. Sanchez	8	14.1	4.8	1.6/3.9 41.9%	<b>1.6/3.8</b> 43.3%	0.0/0.1	1.5/1.8 85.7%	1.5	1.0	2.5	0.5	0.9	0.8	0.3	0.0	5.6	4.8
(. Hernandez	8	12.6	4.5	<b>1.8/3.2</b> 53.8%	<b>1.6/3.0</b> 54.2%	<b>0.1/0.2</b> 50%	<b>0.9/1.1</b> 77.8%	0.8	2.0	2.8	0.8	3.3	1.6	0.4	0.5	2.5	5.5
. Caicedo	1	3.5	0.0	0.0/1.0 0%	0.0/0.0	0.0/1.0 0%	0.0/0.0	0.0	0.0	0.0	0.0	0.0	0.0	0.0	0.0	1.0	-1.0
Campos	1	1.9	3.0	1.0/2.0 50%	0.0/0.0	1.0/2.0 50%	0.0/0.0	0.0	1.0	1.0	0.0	0.0	0.0	0.0	0.0	1.0	3.0
D. Collomb	1	1.1	3.0	1.0/1.0 100%	0.0/0.0	1.0/1.0 100%	0.0/0.0	0.0	0.0	0.0	0.0	0.0	0.0	0.0	0.0	1.0	3.0
B. Carabali	1	0.3	0.0	0.0/0.0	0.0/0.0	0.0/0.0	0.0/0.0	0.0	0.0	0.0	0.0	0.0	0.0	0.0	0.0	-1.0	0.0
E. Toretta	0	0.0	0	0/0 -%	0/0 -%	0/0 -%	0/0 -%	0	0	0	0	0	0	0	0	0	0
Team/Coach	es							2.0	2.1	4.1	0.0	0.5	0.8	0.0	0.0	0.0	0.0
TOTALS		200.0	90.0	<b>32.1/65.9</b> 48.8%	<b>21.2/38.2</b> 55.6%	<b>10.9/27.6</b> 39.4%	14.9/19.5 76.3%	9.9	28.1	38.0	19.1	18.9	11.4	7.3	3.1	10.8	104.4









### 9 FRANCO BARALLE

#### GUARD

Birth: 25 Mar 1999 (24) Height: 177cm / 5'10"

Nationality: ARG

BCLA 2022/23

Points: 13.3

Rebounds: 2.6

Assists: 3.3





## 15 BRANDON ROBINSON

SHOOTING GUARD


Birth: 25 Mar 1989 (34) Height: 198cm / 6'6"

Nationality: USA



Points: 20.6 Rebounds: 4.1 Assists: 2.0









### 30 MAURO COSOLITO

SWITHE

DEF

FORWARD

Birth: 18 Dec 1988 (34)

Height: 190cm / 6'3"

Nationality: ARG

BCLA 2022/23

Points: 7.1

Rebounds: 3.3

Assists: 2.4









### 33 FABIÁN RAMÍREZ



BCLA 2022/23

Points: 9.0

Rebounds: 6.0

Assists: 2.6

POWER FORWARD

Birth: 23 Feb 1990 (33)

Height: 195cm / 6'5"

Nationality: ARG



# 90 JOSEPH CAICEDO

10000

POWER FORWARD Birth: 6 Sep 2004 (18) Height: 195cm / 6'5" Nationality: ECU

Secco

BCLA 2022/23

Points: 0

Rebounds: 0

Minutes: 3.5







<b>Top Performers</b> Efficiency Per game			<b>Points</b> Per game			Rebour Per game	nds		<b>Assists</b> Per game				
		22.0	8		17.9	2		8.4	2		5.1		
14 NOTES	G. De Paula		SISSI 9 NETTENDES	L. Dias		खंडा १४	G. De Paula		SESI 14	G. De Paula			
8		21.8	8		15.5	8		8.1	8		3.9		
STESTI 9 METTHONS	L. Dias		ESESTI 28 ARTSMOS	L. Mariano		SEST 9	L. Dias		हाडा	S. Scala			
8		16.6	-		15.1	8		5.4	8		3.5		
1 SIESI   32	D. Jackson		( SESI ) 32	D. Jackson		SIESI 3 METSHOES	M. Santos		32 873800	D. Jackson			

#### **AVERAGE STATISTICS**

Players	Games	Min	PTS	FG	2PTS	3PTS	FT	OREB	DREB	REB	AST	PF	то	STL	BLK	+/-	Ef
L. Dias	8	30.3	17.9	<b>6.1/12.1</b> 50.5%	<b>3.6/5.5</b> 65.9%	<b>2.5/6.6</b> 37.7%	<b>3.1/3.8</b> 83.3%	1.9	6.3	8.1	1.4	2.3	1.1	1.1	1.0	16.4	21.8
G. De Paula	8	29.8	14.0	<b>4.9/9.8</b> 50%	<b>3.1/5.8</b> 54.3%	1.8/4.0 43.8%	<b>2.5/3.2</b> 76.9%	1.0	7.4	8.4	5.1	1.6	1.8	1.0	0.9	16.5	22.0
D. Jackson	8	29.1	15.1	<b>5.0/9.4</b> 53.3%	3.0/5.0 60%	<b>2.0/4.4</b> 45.7%	3.1/3.1 100%	0.5	2.4	2.9	3.5	1.0	1.6	1.1	0.0	14.8	16.6
S. Scala	8	25.7	10.0	<b>2.9/6.1</b> 46.9%	<b>0.6/0.8</b> 83.3%	<b>2.2/5.4</b> 41.9%	<b>2.0/2.1</b> 94.1%	0.9	1.8	2.6	3.9	2.6	1.3	0.8	0.0	12.0	12.6
L. Mariano	8	24.3	15.5	<b>5.8/12.4</b> 46.5%	<b>4.1/6.1</b> 67.3%	1.6/6.2 26%	<b>2.4/2.9</b> 82.6%	1.3	3.8	5.0	1.3	1.5	1.8	1.3	0.6	9.4	14.8
M. Santos	8	15.9	9.0	<b>3.4/5.9</b> 57.4%	<b>3.1/4.5</b> 69.4%	<b>0.2/1.4</b> 18.2%	<b>2.0/2.8</b> 72.7%	1.8	3.6	5.4	1.0	3.1	0.6	0.4	0.9	10.9	12.8
E. Elevi	8	6.3	1.9	<b>0.8/1.8</b> 42.9%	<b>0.5/0.9</b> 57.1%	<b>0.2/0.9</b> 28.6%	<b>0.1/0.2</b> 50%	0.1	1.6	1.8	0.5	1.6	0.3	0.1	0.1	-1.1	3.0
R. Santos	6	9.4	3.0	1.2/2.5 46.7%	<b>0.8/1.8</b> 45.5%	<b>0.3/0.7</b> 50%	<b>0.3/0.7</b> 50%	0.5	0.5	1.0	0.2	1.7	0.3	0.2	0.0	1.8	2.3
P. Barbosa	6	7.3	3.2	1.0/1.7 60%	<b>0.8/1.0</b> 83.3%	<b>0.2/0.7</b> 25%	1.0/1.2 85.7%	0.2	0.5	0.7	0.2	0.3	0.3	0.2	0.0	-0.8	3.0
N. Fernandes	5	4.4	0.6	<b>0.2/1.6</b> 12.5%	<b>0.2/0.6</b> 33.3%	0.0/1.0	<b>0.2/0.4</b> 50%	0.6	1.0	1.6	0.0	0.4	0.0	0.0	0.2	-0.4	0.8
J. Dos Santos	4	25.4	6.5	<b>2.0/5.5</b> 36.4%	<b>0.5/1.5</b> 33.3%	1.5/4.0 37.5%	1.0/1.5 66.7%	0.8	3.5	4.3	3.0	2.3	2.0	0.8	0.0	13.0	8.5
M. Smith	4	20.2	7.3	<b>2.8/7.8</b> 35.5%	<b>2.2/4.8</b> 47.4%	0.5/3.0 16.7%	1.2/1.2 100%	0.5	2.0	2.5	2.5	2.3	0.5	0.5	0.3	13.5	7.5
J. De Almeida	2	2.2	0.0	0.0/0.0	0.0/0.0	0.0/0.0	0.0/0.0	0.5	0.0	0.5	0.0	0.5	0.0	0.0	0.0	-2.5	0.5
Team/Coache	es							0.6	1.4	2.0	0.0	0.3	0.5	0.0	0.0	0.0	0.0
TOTALS		200.0	95.3	<b>32.9/68.1</b> 48.3%	<b>20.9/34.1</b> 61.2%	12.0/34.0 35.3%	17.5/21.1 82.8%	9.6	32.3	41.9	19.6	18.1	10.6	6.6	3.8	18.4	116.1







## 3 MARCIO SANTOS

SESI

ETSHOES

MBI

#### CENTER

Birth: 2 Nov 2002 (20)

Height: 204cm / 6'8"

**Nationality: BRA** 

BCLA 2022/23

Points: 9.0

Rebounds: 5.4

Assists: 1.0











NETSHOES





### 29 REYNAN SANTOS

BCLA 2022/23

Points: 3.2

Rebounds: 1.2

Assists: 0.2

SMALL FORWARD

Birth: 13 Feb 2004 (19)

Height: 192cm / 6'4"

**Nationality: BRA** 





#### 32 DAVID JACKSON



Nationality: USA

BCLA 2022/23

NET

Points: 15.6

Rebounds: 2.9

Assists: 3.7





